ZED-XSC-LINEAR

Description

Suspended linear fixture with a simplistic unique design allowing for primarily down directional illumination. Similar in design to ZED-XS-LIN this fixtures adds a U shaped channel that rests on the top end of the fixture to focus light downward. This channel adds a decorative element in allowing for exposed lighting to eminate from both ends of the fixture, the bottom of the fixture and along the vertical bottom as shown in the cross section view

Available sizes:

ZED-XSC-A" 46" L x 1.6" x 1.6" ZED-XSC-B: 60" L x 1.6 x 1.6"

Driver location:

RM: Remotely located above ceiling

CSF: In 8" W x 1.25" H surface mounted canopy.

Canopy and reflective channel finish:

Wht: Powder coated in gloss white

BLK: Powder coated in satin black

AS: Powder coated in silver finish

SS: Satin stainless channel, satin nickel canopy

Driver:

120-277 V input with 0-10 V dimming

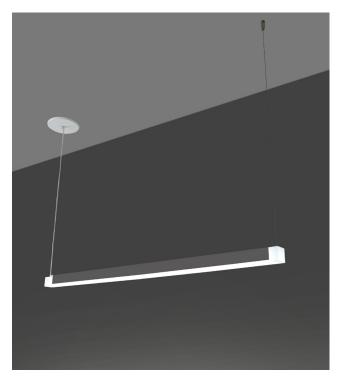
Driver location:

CSF: in 8 "W x 1.25" H surface mounted canopy

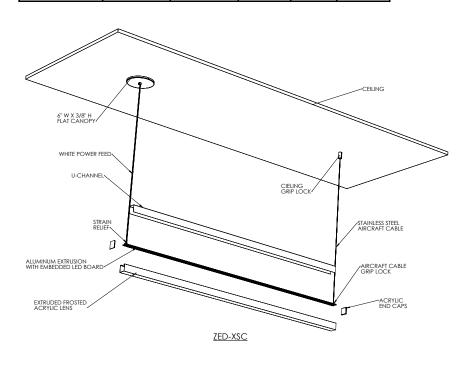
RM: Remotely located in NEMA enclosure above ceiling

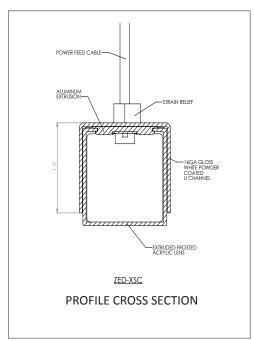
Illumination details:

Model	Dimension	Delivered Im	Wattage	Im/ watt	Im/foot
ZED-XSC-LIN-A	46" L	3287	31	106	857
ZED-XSC- LIN-B	60" L	4338	41	106	877

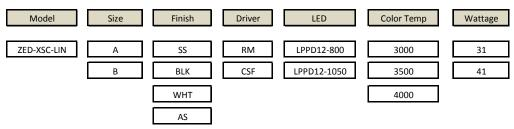


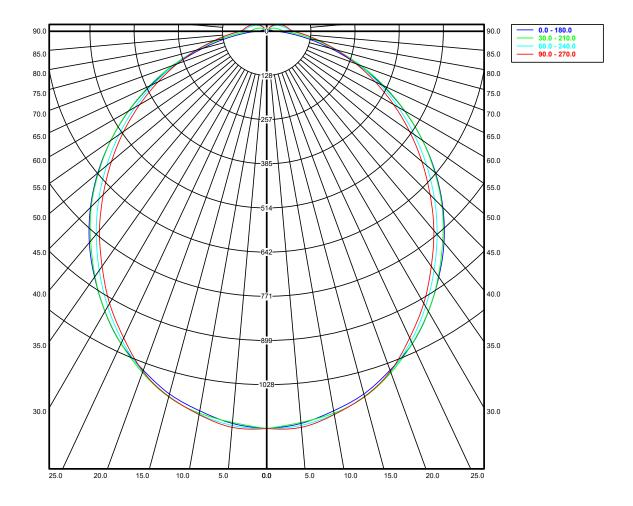
ZED-XSC-A-AS-RM





ORDER KEY





ZED-XSC-LIN-A DISTRIBUTION PLOT